MONTACHUSETT REGIONAL VOCATIONAL TECHNICAL SCHOOL

# FRESHMEN ACCEPTANCE PACKET

CLASS OF 2027



## TABLE OF CONTENTS

- WELCOME LETTER FROM GUIDANCE
- MONTY TECH EXTRA HELP AND LATE BUS INFORMATION
- POWERSCHOOL INFORMATION
- SCHOOL CALENDARS
- VOCATIONAL EXPLORATORY INFORMATION
- RISING FRESHMEN ACADEMY
- SUMMER WORK
- SPORTS INFORMATION
- MJROTC Information
- CHROMEBOOK INFORMATION
- CHROMEBOOK USER AGREEMENT
   (TO BE COMPLETED AND RETURNED AT ORIENTATION)
- SAVE THE DATE FOR FRESHMEN ORIENTATION

#### Welcome Class of 2027

We look forward to meeting you and helping you navigate through your first year of high school! We want you to know that we are here to help and guide you through all of the ins and outs of your new school and look forward to the start of the new school year.

Orientation will be held on August 22nd and August 23rd. You will be assigned a date and time slot based on your homeroom once schedules are completed. At orientation, you will be issued your chromebooks, get your Monty Tech email, and learn more about the wonderful opportunities that we have to offer you starting your freshman year.

Your first week of school will be an academic week - 'A week'. Schedules will be given to you at orientation. You might have questions and we will be sure to answer them when we meet. Here are a few common ones that we hope help prepare you for your first days of school:

#### What school supplies do I need for the first day of school?

We recommend that you have a backpack, your fully charged chromebook, a notebook and writing utensils for the first day. Each teacher will let you know what materials are required for their class so wait until you meet with them before you go and buy school supplies.

#### What do I wear?

To start, jeans, t-shirt and sneakers are perfect for both academic and shop weeks. We also recommend that you have a sweater or sweatshirt because some classrooms and shops can get cold at times.

#### How do I get a MT Identification card (ID)?

At orientation we will take your ID picture. You will be issued your ID and lanyard on the first day of school. School ID's are expected to be worn everyday!

#### What about lunch?

You can either bring your own or pick up a lunch option in the cafeteria. Menus are generally posted monthly on our web page. Information on how to set up an online account through MySchoolBucks will be sent to your parent/guardian in the welcome packet mailed out in August.

#### Where do I find my bus schedule?

Bus schedules should be posted by mid August so check out our home page at <a href="www.montytech.net">www.montytech.net</a> to see what bus you should be on.

#### What do I do if my student has a disability or requires additional support?

The district has reached out to middle schools for current records. If you are not sure we have received the plan or if you would like to discuss the referral process please contact your student's school counselor.

Please email if you have any questions or concerns as we are only in the building a few days during the summer. We want to make this transition as smooth as possible! Save the dates for Freshmen Orientation on August 22nd or 23rd! We are excited to meet you!

Mr. Lashua Mrs. Quinn

lashua.jonathan@montytech.net

quinn-alicia@montytech.net



### NEED HELP -WE'VE GOT YOU!



#### Extra Help

Each academic instructor provides extra help one day a week after school.



#### **After School Tutoring**

We offer extra help in math, English and biology. This is available to help you prepare for the MCAS as well as get extra support with your classes.



#### **Tech Support and PowerSchool**

Videos are available to help with using Google Classroom and Schoology.

Stay tuned for how parents and students can access grades using our new system,
PowerSchool!

Visit <u>www.montytech.net</u> and click on "Academics" to see the schedule of extra help and tutoring days.

Click on "Technology Help" to get support with your Chromebook, Google Classroom, Schoology & more!

Click on the late bus icon to learn how you can get home if you stay after school!



# Create an Account in the MT PowerSchool Parent/Guardian Portal

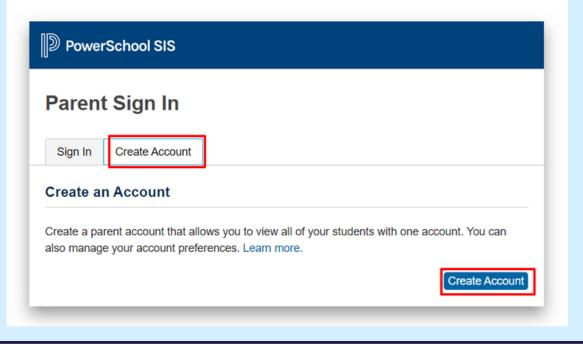
In the first few weeks of school, emails will be sent out from hall-melissa@montytech.net to each student's <u>Primary Contact Email</u>.

If you have checked your inbox, spam and junk folders and have not received the email by the end of September, please contact parentportal@montytech.net

X

## go to montytech.powerschool.com

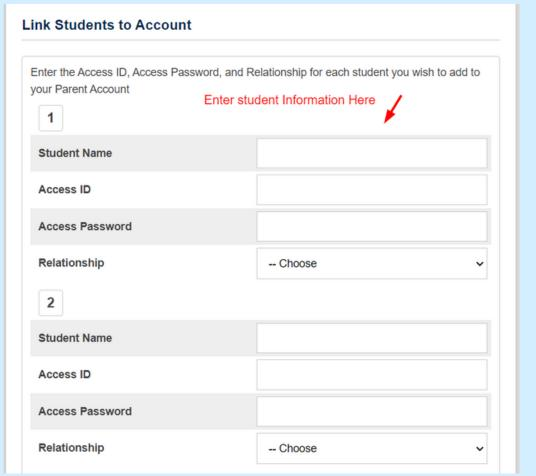
1) To set up your account for the first time, please click on the Create Account tab and choose Create Account.



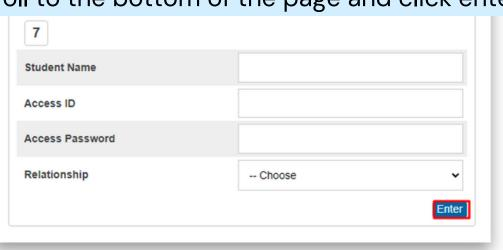
2) Enter the information that you would like to use for your sign in.

Powers	School SIS			
Create	Parent A	Account	Enter your informati	on here
Parent Ac	count Deta	ils	*	
First Name				
Last Name				
Email				
Re-enter E	mail			
Desired Us	sername			
Password				
Re-enter Pa	assword			
Password must:	•Be at least 8 characters long	•Contain at least one uppercase and one lowercase letter	•Contain at least one letter and on number	

3) Enter your student's information. Each of your students have a unique Access ID and Password associated with their PowerSchool information.



Scroll to the bottom of the page and click enter.



Click the computer for a video demo



4) You will receive an email from Montachusett Regional Vocational Technical School to complete your verification process.

Verification must be completed within 24 hours.

Your PowerSchool account is not active until you complete the verification process.

#### Monty Tech | 2023-2024 CALENDAR

	JULY '23						
S	М	T	W	Th	F	S	
						1	
2	3	4	5	6	7	8	
9	10	11	12	13	14	15	
16	17	18	19	20	21	22	
23	24	25	26	27	28	29	
30	31						

4 Independence Day

	JANUARY '24						
S	М	T	W	Th	F	S	
В	1	2	3	4	5	В	
Α	8	9	10	11	12	Α	
В	15	16	17	18	19	В	
Α	22	23	24	25	26	Α	
В	29	30	31			В	

01 New Year's Day15 M.L. King Day26 Quarter 2 Ends

	AUGUST '23							
S	Μ	T	W	Th	F	S		
		1	2	3	4	5		
6	7	8	9	10	11	12		
13	14	15	16	17	18	19		
20	21	22	23	24	25	26		
Α	28	29	30	31		Α		

21-22 New Teacher Orientation 22-23 New Student Orientation

- 23 Parents of new students Orientation
- 28 First Day Staff
- 28 New Upperclassmen Orientation
- 29 Prof Dev Staff Only
- 30 Students' First Day

	FEBRUARY '24							
S	М	T	W	Th	F	S		
				1	2	В		
Α	5	6	7	8	9	Α		
В	12	13	14	15	16	В		
18	19	20	21	22	23	24		
Α	26	27	28	29		Α		

7 Advisory Dinner 19 Presidents' Day 19-23 February Vacation

SEPTEMBER '23						
S	М	T	W	Th	F	S
					1	Α
В	4	5	6	7	8	В
Α	11	12	13	14	15	Α
В	18	19	20	21	22	В
Α	25	26	27	28	29	Α

4	Labor Day
7	Back to School Night for
	Parents

#### 22 Prof Dev (1/2 Day)

- ? College/Career Fair
- 27 Honor Roll Banquet #1
- 28 Honor roll Banquet #2

	MARCH '24						
S	М	T	W	Th	F	S	
					1	Α	
В	4	5	6	7	8	В	
Α	11	12	13	14	15	Α	
В	18	19	20	21	22	В	
Α	25	26	27	28	29	Α	
31							

1 Progress Report Grades Close

- 7 Open House
- **29** Good Friday

	OCTOBER '23						
S	М	T	W	Th	F	S	
В	2	3	4	5	6	В	
Α	9	10	11	12	13	Α	
В	16	17	18	19	20	В	
Α	23	24	25	26	27	Α	
В	30	31				В	

- 6 Progress Report Grades Close
- 6 Principal/Counselors Day
- 9 Columbus Day
- 12 Advisory Dinner 20 Tour Day (1/2 do
- 20 Tour Day (1/2 day)23 Tour Day (No School)
- 23 Career Awareness Night

	APRIL '24						
S	M	T	W	Th	F	S	
В	1	2	3	4	5		
Α	8	9	10	11	12	Α	
14	15	16	17	18	19	20	
В	22	23	24	25	26	В	
Α	29	30				Α	

Quarter 3 Ends

15-19 April Vacation

NOVEMBER '23						
S	М	T	W	Th	F	S
			1	2	3	В
Α	6	7	8	9	10	Α
В	13	14	15	16	17	В
Α	20	21	22	23	24	Α
В	27	28	29	30		В

3	Quality Offer Ellas
10	Vets Day Celebrated
11	Veterans Day
14	Parent Conf (1/2 Day)
16	Parent Conf (1/2 Day)
22	Half Day Thanksgiving
	Break
23	Thanksgiving Day

	MAY '24					
S	М	T	W	Th	F	S
			1	2	3	Α
В	6	7	8	9	10	В
Α	13	14	15	16	17	Α
В	20	21	22	23	24	В
Α	27	28	29	30	31	Α

- Progress Report Grades Close (GR 9, 10, 11)
- 10 Prom
- 21 Awards Night
- 22 Graduation
- 23 Rain Date Graduation
- 27 Memorial Day

	DECEMBER '23					
S	М	T	W	Th	F	S
					1	В
Α	4	5	6	7	8	Α
В	11	12	13	14	15	В
Α	18	19	20	21	22	Α
24	25	26	27	28	29	30
31						

- 8 Progress Report Grades
  Close
- 15 Prof Dev (1/2 day)
  22 ½ Day SKILLS USA
  Awards Ceremony
- 25 Christmas Day25-29 Winter Vacation

	JUNE '24					
S	M	T	W	Th	F	S
						1
В	3	4	5	6	7	В
Α	10	11	12	13	14	Α
16	17	18	19	20	21	22
23	24	25	26	27	28	29
30						

11 last day of school

12, 13, 14, 17,18 Potential makeup days for unplanned show/emergency cancellations

#### MT 2023-2024 School Year Monty Tech

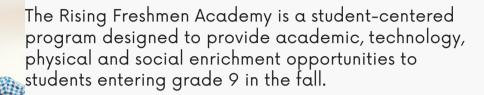
Interim Progress Repo	rt Dates	Marking Period Ends		
Interim Progress Report 1st Quarter	October 6, 2023	1st Marking Period	November 3, 2023	
Interim Progress Report 2nd Quarter	December 8, 2023	2nd Marking Period	January 26, 2024	
Interim Progress Report 3rd Quarter	March 1, 2024	3rd Marking Period	April 5, 2024	
Interim Progress Report 4th Quarter	May 10, 2024	4th Marking Period	June 11, 2024	
	•			

Pre-Exploratory/Exploratory (Bweek)	Dates:	
Pre-Exploratory	September 5,6,7,8	(4 days)
Exploratory 1	September 18,19,20,21,22	(4.5 days)
Exploratory 2	October 2,3,4,5,6	(5 days)
Exploratory 3	October 16,17,18,19,20	(4.5 days)
Exploratory 4	October 30,31, November 1,2,3	(5 days)
Exploratory 5	November 13,14,15,16,17	(4 days)
Exploratory 6	November 27,28,29,30 December 3	(5 days)
Exploratory 7	December 11,12,13,14,15	(4.5 days)
Exploratory 8	January 2,3,4,5	(4 days)
Exploratory 9	January 16,17,18,19	(4 days)

Mid-term Exams, Final Exams, AP Exams, and MCAS
Exam dates have not been set, and will depend on the Monty
Tech learning plan, as well as Department of Education and
MA state guidelines issued as the year progresses.

# MONTY TECH'S RISING FRESHMEN ACADEMY

#### What's It All About?



Students in the Academy will participate in collaborative, fun learning activities as they are introduced to the Monty Tech community. This opportunity gives incoming freshmen a chance to meet teachers, make friends and become acclimated to the building prior to the first day of school!



#### Session 1

June 20-June 23, 2023 8:30 am - 2:00 pm

OK

#### Session 2

June 27-June 30 2023 8:30 am - 2:00 pm ALL INCOMING FRESHMEN ARE STRONGLY ENCOURAGED TO ATTEND.

Free Registration! Free Lunch! Free Bussing!



Contact the Program Director: Kirsten Farias

978-345-9200 Ext: 3169

farias-kirsten@montytech.net

Click <u>HERE</u> to register for this incredible opportunity!



#### SUMMER 2023

All incoming freshman are **REQUIRED** to complete
A math packet (included)
Read a book and complete a process journal
(see attached information)

Students will be REQUIRED to submit their work to their English and math teachers during the first week of school.

To access these assignments, please visit our website, <a href="https://www.montytech.net">www.montytech.net</a>

For questions, please contact summerassignments@montytech.net



# FRESHMEN\* SUMMER\* READING

BOOKS & PROCESS JOURNALS WILL BE AVAILABLE FOR PICK UP ALL SUMMER IN THE MAIN OFFICE

STUDENTS ATTENDING THE MT RISING FRESHMEN ACADEMY WILL BE GIVEN THEIR NOVEL AND JOURNAL DURING THE WEEK.

VISIT THE MONTY TECH WEBSITE FOR PROCESS JOURNAL DIRECTIONS

Why Has Nobody Told Me This Before?

DR JULIE SMITH

#### Summer Reading Assignment 2023 Rising Freshmen Class of 2027

While reading your book, please keep your process journal next to you so you can complete the activities as they come up in the book. Below you will find explanations for the suggested activities. Please pay attention to the page numbers and the instructions for each activity.

Each time you write in your journal you should make sure to set up your page like this:

Chapter #: Chapter #: 1

Section title: Section title: Understanding Low Mood

Page # 18

Name of Activity: Name of Activity: Try This

(You would begin to write your response

here in your journal

#### For example:

#### Please complete 12 of the following in your process journal:

Page 17: Use the chart in the back of your book on page 347. You may duplicate

this in your journal, or you may write in your book.

Page 18: Choose one of the prompts listed and write a one page journal entry.

Page 21: Choose one of the prompts listed and write a one page journal entry.

Page 42: Complete the Toolkit "Making Gratitude a Habit" in your journal

Pages 49-51: Complete the Toolkit/Try This "Figuring out what you can do to change

how you feel" & "solution-focused miracle question" in your journal. You

do not need to answer all the questions individually, you can write

holistically.

Pages 53-64: Chapter 5 discusses how to get the basics right. Write a journal entry

where you reflect on how you can work towards this. What do you already do well, and what small changes may you need to make to establish better

routines for High School?

Pages 79-80: Write a journal entry where you use the prompts and questions to reflect

on responding to failure with passion and accountability to get back on

Track.

Page 90: Write a journal entry where you reflect on your future-self memory and

journaling to improve your chances of making better choices.

#### Summer Reading Assignment 2023 Rising Freshmen Class of 2027

Page 92: Write a journal entry where you reflect on the questions asked in "Try

This".

Page 103: Toolkit- Write a journal entry where you "Examine your coping

strategies", use the questions to help you write your entry.

Page 117: Using the :Feeling Wheel" write a journal entry using the information in

this chapter as well as the feelings wheel to specifically describe your

feelings this week.

Page 127-149: If you have ever experienced grief, what information and suggestions do

you think are helpful from this chapter? Write a reflective journal entry.

Page 170: Toolkit- Write a journal entry where you reflect on "Changing your

relationship with fear to build confidence." Use the questions to help you

write your entry.

Page 182-185: Complete both "Try This" in your journal.

Page 186: Complete the "Try This".

Pages 189-231: Write a journal entry for anything in this chapter that resonated with you.

Be sure to include specific details about strategies you read and tips you

may have learned.

Pages 255-262: Try ONE of the mindful activities and then write a journal entry where

you reflect on the experience. Why is it important to understand stress

and how to make it work for you?

Page 270: Complete the "Try This".

Pages 284- 289: Complete the activities in this chapter (Figures 10-12)

Pages 290-29: Choose ONE of the journal prompts to write about.

Pages 293-296: Write a journal entry where you discuss your goals for living a meaningful

life.

Page 315: Write a journal entry where you reflect on your thoughts and feelings

about relationships. You can use the prompts on page 315 to help you get

started.

#### **INTEGERS:**

Evaluate each expression.

1) 
$$2-5$$

2) 
$$-2 - -3 - 8 - -7$$

Evaluate each expression.

3) 
$$(4)(1^3)$$

4) 
$$(4+4)(1+5)$$

Evaluate each using the values given.

5) 
$$p - q \div 3$$
; use  $p = 3$ , and  $q = 3$ 

6) 
$$n + m^2$$
; use  $m = 3$ , and  $n = 5$ 

#### **FRACTIONS:**

Simplify each. Write your answer as a mixed number when possible.

7) 
$$\frac{54}{36}$$

8) 
$$\frac{42}{12}$$

Evaluate each expression.

9) 
$$\left(-\frac{5}{4}\right) + \frac{11}{6}$$

10) 
$$2 - \left(-\frac{3}{2}\right)$$

Simplify.

11) 
$$\left(-\frac{2}{5}\right)\left(-\frac{17}{9}\right)$$

12) 
$$\frac{7}{4} \div \frac{-12}{7}$$

#### **DECIMALS:**

Write each as a decimal. Round to the thousandths place.

13) 
$$\frac{1}{120}$$

14) 
$$3\frac{24}{65}$$

Evaluate each expression.

15) 
$$(-6.7) - 5.2$$

16) 
$$2.5 + -3.9 - -2.7$$

Write the name of each decimal place indicated.

Round each to the place indicated.

Simplify.

22) 
$$\frac{-3.6}{-7.5}$$

**EQUATIONS:** 

Solve each equation.

23) 
$$-19 = n - 10$$

24) 
$$-17 = \frac{r}{4}$$

25) 
$$96 = -6x$$

26) 
$$5 = 2 + \frac{x}{-2}$$

#### **INEQUALITIES:**

Draw a graph for each inequality.

27) 
$$a \le -3$$

28) 
$$-6 \le p$$

Write an inequality for each graph.

Solve each inequality.

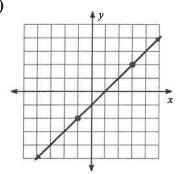
31) 
$$-10x > -30$$

32) 
$$\frac{n+10}{2} \le -3$$

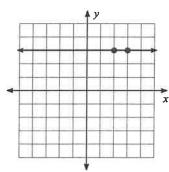
#### SLOPE:

Find the slope of each line.

33)



34)



Find the slope of the line through each pair of points.



PLEASE VISIT <u>WWW.MONTYTECH.NET</u>
AND CLICK ON THE FALL SPORTS
SIGNUPS ICON TO COMPLETE A GOOGLE
FORM TO SHARE YOUR INTEREST IN
PARTICIPATING IN A FALL SPORT

## MONTY TECH MARINE CORPS JROTC

#### **PURPOSE**

The purpose of the Monty Tech Marine Corps Junior Reserve Officer Training Corps (MCJROTC) program is to:

- Instill the values of leadership
- Citizenship
- Service to Country
- Personal responsibility and a sense of accomplishment

#### **THREE MAJOR OBJECTIVES**

- Give students an appreciation for the origin, advantages, and responsibilities of leadership.
- Develop an understanding of leadership skills and the advantages of strong moral character.
- Develop in students a sense of pride, discipline, and personal responsibility.

We ARE NOT seeking to recruit for the military and MCJROTC does not obligate students to serve in the armed forces.

We strive to meet Monty Techs mission.

Stop into Student Support Services or the MCJROTC Classroom to ask about the chance to be part of one of Monty Tech's most exciting and demanding elective programs.

#### **ACTIVITIES**

Cyber Security Team
Marksmanship
Drill Team
Color Guard

#### **VOLUNTEER**

Community Service
Salvation Army Boot
Drives
Food Shelters
Veteran Causes



#### INSTRUCTORS

Senior Marine Instructor
First Sergeant
Shane Dillon
USMC (Ret)
Shanedillon@montytech.net

Marine Instructor
First Sergeant
Jeremy Mickelson
USMC (Ret)
mickelson.jeremy@
montytech.net

#### **UNIFORMS**

Cadets will wear the Marine Corps JROTC uniform one day per week. Uniforms are provided at no cost to the student for participation in the program.

#### **PHYSICAL FITNESS**

Physical fitness training is conducted one day per week along with completion of a strength assessment two times during the school year. This assessment gives the student an idea on how they progress throughout the school year

#### **CLASSES**

Classes will evolve around Leadership Education. The program is progressive with cadets moving from one school year to the next. Freshman Cadets will begin as a Leadership Education One (LE I) and make their way through LE II (Sophomore), LE III (Junior), and LE IV during Senior year. Each year builds on the previous year with additional knowledge and responsibility.

#### **RANK**

Promotions occur through demonstrated potential along with consistent adherence to all MCJROTC rules and regulations. Some cadets will have the potential to progress through rank at an accelerated pace through routine demonstration of above average performance.

#### **OPPORTUNITY**

Through the MCJROTC Leadership Program, Cadets are more confident and better prepared for their futures, no matter what direction they pursue in the trades, college, or military service. Consistent accountability, time management, punctuality, and respect are a few of the areas where students can expect to improve through the MCJROTC.

#### **Welcome Incoming Freshmen**

All incoming students will be receiving a school issued Chromebook at the beginning of the school year as part of Monty Tech's 1:1 Chromebook Program.



- Chromebooks will be distributed to incoming freshmen, and all newly enrolled students within the first three weeks of the school year.
- Parents/Guardians and students are required to sign and return the Chromebook Agreement Form, and the Acceptable Use Policy.
- Technology will be used in your classes, and you will be required to bring your
   Chromebook to class every day fully charged. Teachers will be using Google Classroom and other tools in class.
- Monty Tech's filtering software will be in place on the device during school and outside of school. It blocks websites that are inappropriate for students.
- You will be able to personalize your Chromebook by purchasing an optional case. You may
  put stickers and markings on your purchased case, because it is your case. But NO stickers
  on the device itself are allowed. All items must be appropriate and not violate any school
  policy or rule. Recommended cases will be available for purchase in the school store.
- Stickers and markings on the outside of the actual Chromebook will not be allowed.
- There will be a presentation about digital citizenship and appropriate social media usage for all students to attend at the beginning of the school year. It will cover topics such as:
  - \* Common Sense on Social Networks
  - \* How to Present Yourself Online
  - \* Ways to Protect Yourself Online
  - \* Internet Safety, Using the Internet Responsibly
  - \* Cyberbullying and more...
- Devices that are lost, stolen, or vandalized need to be reported to the school's Deans' office immediately, and students will be required to submit a report.
- Technical support will be available through the Technology Department. Do not attempt to repair the device yourself.



### Montachusett Regional Vocational Technical School 1:1 Chromebook Guidelines Student and Parent Agreement Form

YOG:	

<u>Student Responsibilities</u> - Your Chromebook is an important learning tool and is for educational purposes. In order to take your Chromebook home each day, you and your parents/guardians must be willing to accept the following responsibilities:

- I/we understand that the Chromebook is my responsibility.
- I/we understand that Chromebook use is a privilege, not a right.
- I/we will not leave my Chromebook unsupervised and will do everything I can to prevent it from being damaged.
- I/we will honor the Montachusett Regional Vocational Technical School Chromebook Guidelines and the Acceptable Use Policy.
- I/we will not view, create, send, or download inappropriate material.
- I/we will bring the Chromebook to school every day with a fully charged battery.
- I/we will treat the Chromebook as a valuable piece of equipment and will report any mechanical or technical issues to a teacher immediately.
- I/we will not attempt to add, delete, access, or modify other user accounts on the Chromebook.
- I/we will take no action that could interfere with the Montachusett Regional Vocational Technical School network.
- I/we will report inappropriate use to my instructor or an administrator.
- I/we will return the Chromebook when requested by the Technology Department or upon withdrawing from the school.
- I/we will file a police report in case of theft or damage caused by fire and notify the Dean's Office immediately.
- I/we agree to pay the full replacement cost of my Chromebook and/or power cord/charger in the event either of these items are lost or damaged through my own negligence.

I/we agree to the terms above and accept responsibility for the Montachusett Regional Vocational Technical School-owned Chromebook. I understand that I am accepting responsibility and am responsible for the total cost of any damage, destruction, or loss of the assigned Chromebook due to my negligence. I understand that I am responsible for the total cost of replacing a damaged, destroyed, or lost Chromebook.

Student Name:	Student Signature:	Date:
Parent Name:	Parent Signature:	Date:



August 22nd and 23rd Sessions will be 9-11 a.m. or 1-3 p.m.

YOU WILL BE
NOTIFIED AS TO
WHICH SESSION
YOU WILL ATTEND
ONCE SCHEDULES
ARE COMPLETED

Family Orientation will take place in the evening on August 23rd